


SELF-BUILD PLOTS







Quinn Homes

Quinn Homes are Kent's largest provider of serviced self-build plots

Through gaining the consent, remediating sites and servicing them with utilities and access, we are providing people with the opportunity to build their dream home.

This approach has resulted in numerous awards.











Best Family Home

Winner



Best Small Housebuilder

Winner



Best Small Housebuilder

Winner



MASTERPLAN

Grove Park is a new mixed-use community being delivered by Quinn Homes and consented under Y16/1122/FH and subsequently detailed under 21/0279/FH

- 1 Self-Builds
- 2 Open Market Housing
- 3 Wetland
- 4 Main Access
- 5 Pedestrian Access/Egress
- 6 Office Space
- 7 Allotments
- 8 Open Space Including Play Park





SITE PLAN

PLOT 1



0.18 acres
POTENTIAL SQ.FT: 2,250

+ garage + space above garage

PLOT 2



0.25 acres
POTENTIAL SQ.FT: 2,750

+ garage + space above garage

PLOT 3



0.16 acres
POTENTIAL SQ.FT: 2,250

+ garage + space above garage

PLOT 4



0.13 acres
POTENTIAL SQ.FT: 2,000

+ garage + space above garage





PLOT SIZE:

726.6 sqm / 0.18 acres

POTENTIAL SQ.FT:

2,250 + garage + space above garage

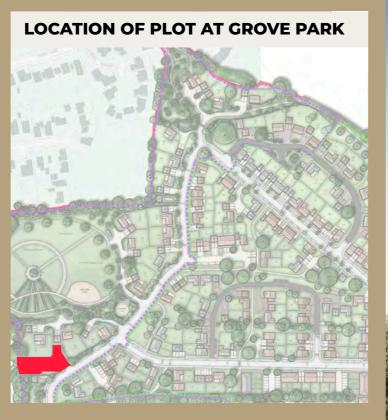
Plot boundary

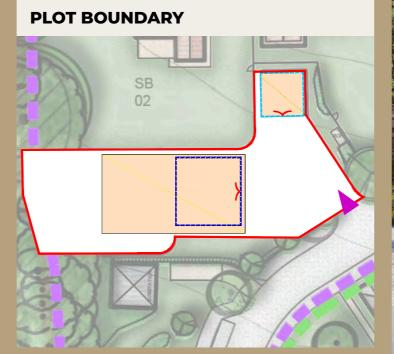
Build zone

Approved access

Principal elevation

Indicative area of a house and garage









PLOT SIZE:

1030.5 sqm / 0.25 acres

POTENTIAL SQ.FT:

2,750 + garage + space above garage

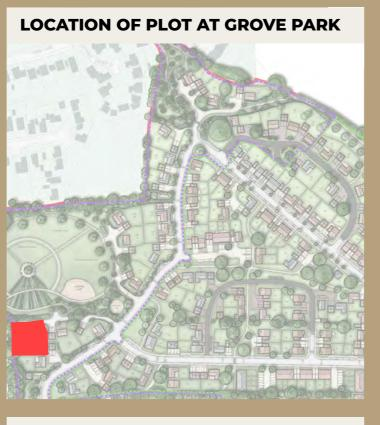
Plot boundary

Build zone

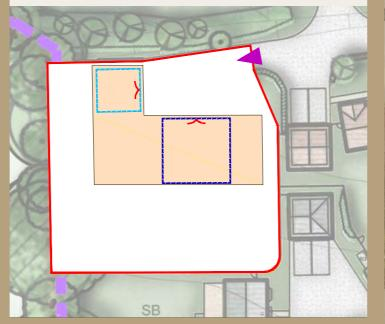
Approved access

Principal elevation

Indicative area of a house and garage



PLOT BOUNDARY







PLOT SIZE:

631.7 sqm / 0.16 acres

POTENTIAL SQ.FT:

2,250 + garage + space above garage

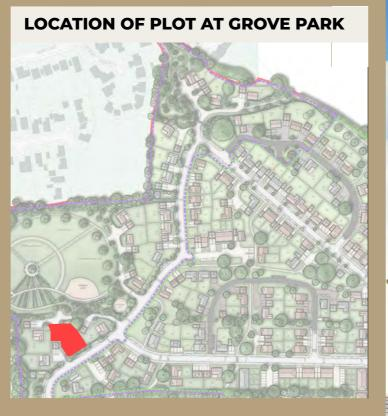
Plot boundary

Build zone

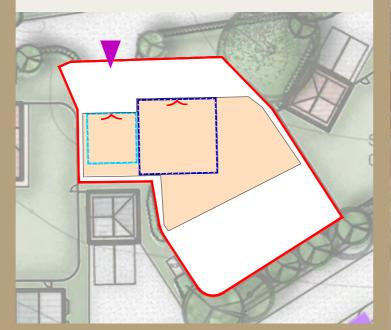
Approved access

Principal elevation

Indicative area of a house and garage



PLOT BOUNDARY







PLOT SIZE:

513.7 sqm / 0.13 acres

POTENTIAL SQ.FT:

2,000 + garage + space above garage

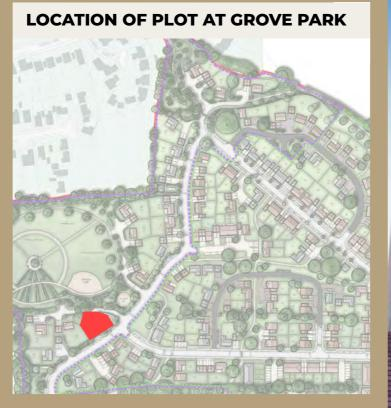
Plot boundary

Build zone

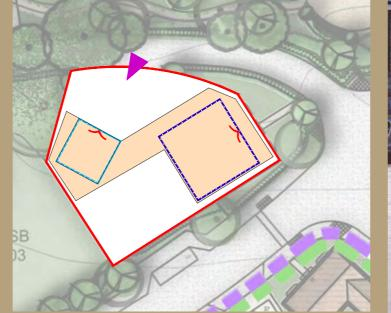
Approved access

Principal elevation

Indicative area of a house and garage



PLOT BOUNDARY





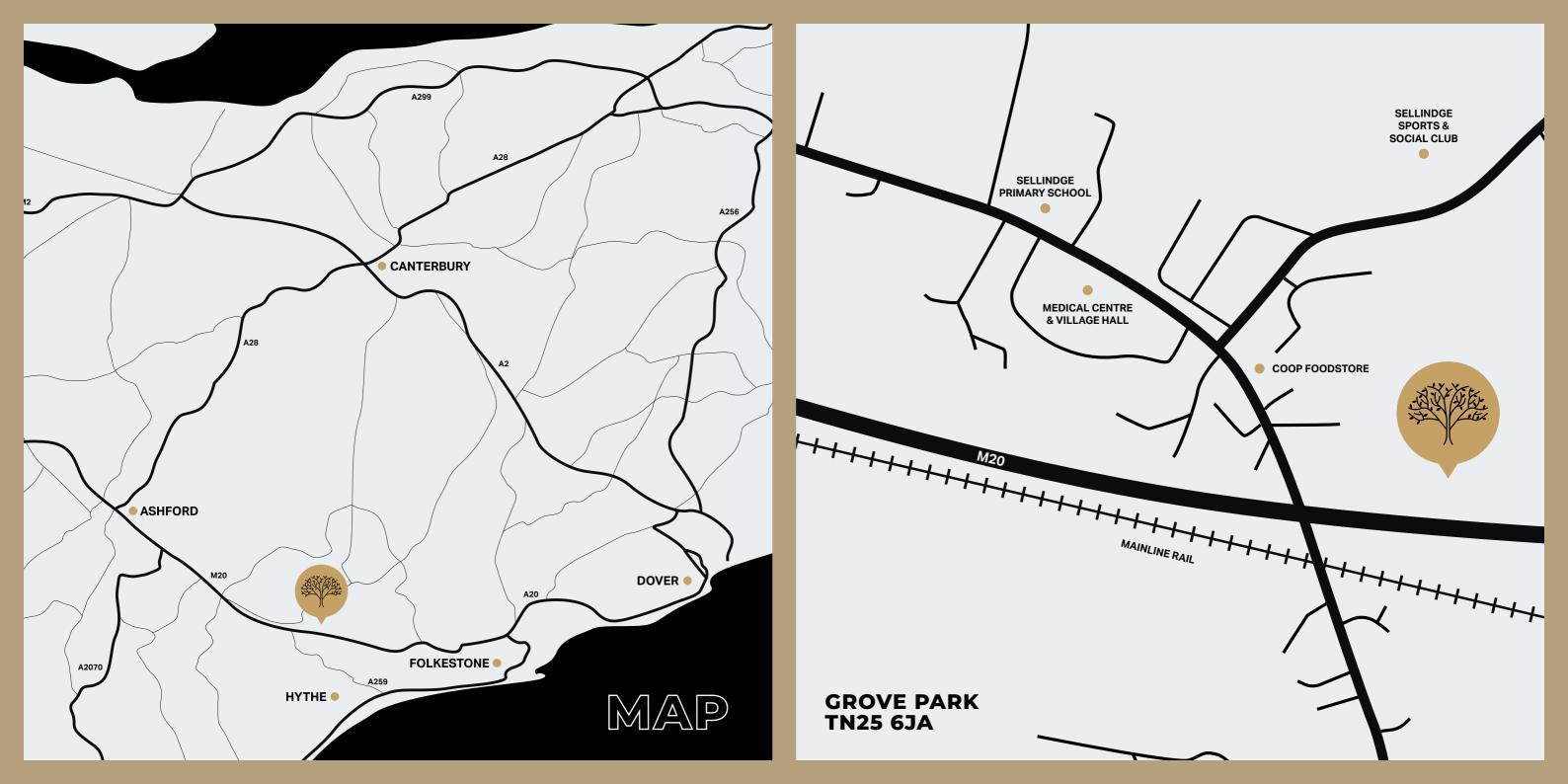


EXCEPTIONAL INTERIORS **YOUR SELF-BUILD GIVES** YOU THE OPPORTUNITY **TO TAILOR YOUR INTERNAL LAYOUT AND STYLINGS TO SUIT YOUR WAY OF LIFE AND TASTE.**















www.quinn-homes.com

DISCLAIMER: THE INFORMATION IN THIS DOCUMENT IS INDICATIVE AND IS INTENDED TO ACT AS A GUIDE ONLY. THESE PARTICULARS SHOULD NOT BE RELIED UPON AS STATEMENTS OF FACT OR REPRESENTATIONS AND APPLICANTS MUST SATISFY THEM INSPECTION OR OTHER MEDICANTS. THIS INFORMATION DOES NOT CONSTITUTE A CONTRACT OR WARRANTY. GROVE PARK IS A MARKETING NAME AND WILL NOT NECESSARILY FORM PART OF THE APPROVED POSTAL ADDRESS. APPLICANTS ARE ADVISED TO CONTACT QUINN HOMES TO ASCETTAIN THE AVAILABILITY OF ANY PARTICULAR PROPERTY. COMPUTER-GENERATED IMAGES AND PHOTOGRAPHY ARE INDICATIVE ONLY AND SUBJECT TO CHANGE. THE SITE PLAN IS INDICATIVE ONLY AND SUBJECT TO CHANGE. IN LINE WITH OUR POLICY OF CONTINUOUS IMPROVEMENT WE RESERVE THE RIGHT TO ALTER THE LAYOUT, BUILDING STYLE, LANDSCAPING AND SPECIFICATION AT ANY TIME WITHOUT NOTICE. ALL MEASUREMENTS MAY VARY WITHIN A TOLERANCE OF 5%. MAPS ARE NOT TO SCALE AND SHOW APPROXIMATE LOCATIONS ONLY. HOUSES ARE ACQUIRED ON A FREEHOLD BASIS WITH A CONTRIBUTION TO THE MANAGEMENT OF THE ESTATE.